

#### **Yolo Quality Counts Evaluation**

City of West Sacramento & Yolo County Office of Education



harder # co

- Overview: Yolo Quality Counts is a partnership between the City of West Sacramento and the Yolo County Office of Education (YCOE)
- **Goal:** Provide resources and support to improve program practices and ratings
- Funding: CDE and First 5 (state and local)

### Hey Evaluation Questions

- What are the characteristics of sites that participated in Yolo Quality Counts?
- How did sites improve the quality of their program after participating in Quality Counts?
- How did the partnership between the City of West Sacramento/YCOE strengthen quality improvement efforts?





**Survey** with child care providers who participated in Yolo Quality Counts (n=79)



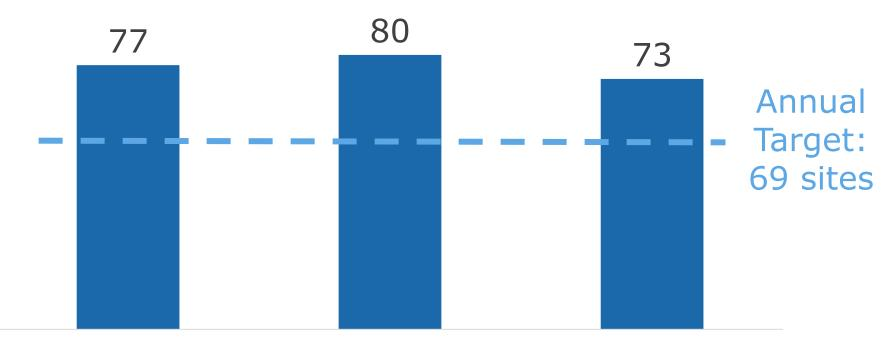
**Interviews** with a sample of providers, coaches, and Yolo Quality Counts content experts (n=14)



**Secondary data** analysis including site characteristics, CLASS and ECERS assessment data, and QRIS tier scores

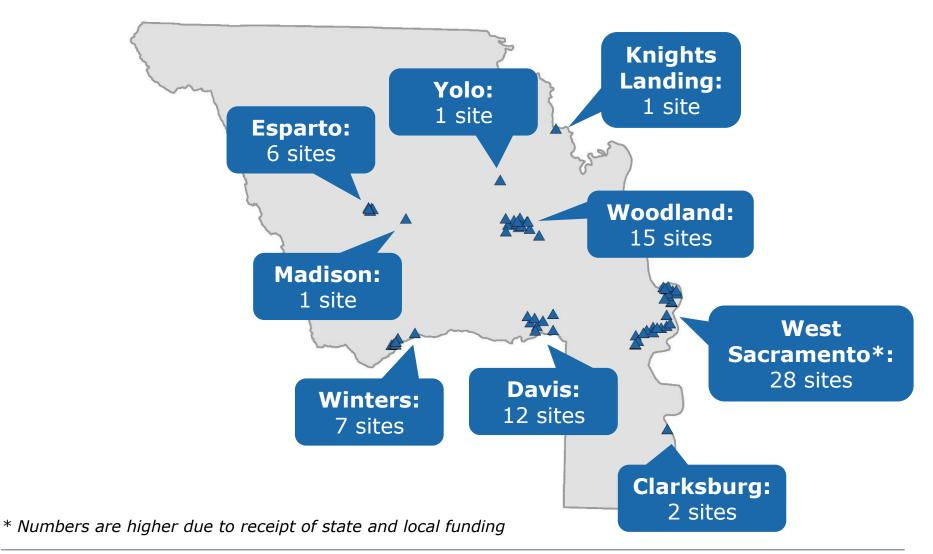
## What are the characteristics of sites that participated in Yolo Quality Counts?

#### On average, 76 child care provider sites participated in Yolo Quality Counts every year

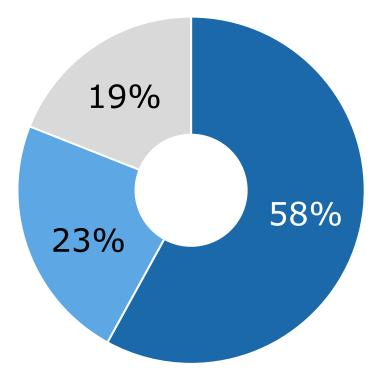


2016-2017 2017-2018 2018-2019

## Sites throughout Yolo County participated in Quality Counts



#### Nearly one-quarter of participating sites were family child care homes



Center-based care
 Family child care home
 Other

Last year, over 2,000 children were served by Yolo Quality Counts sites



2,099 total children served

## Over 2,000 children were served by Yolo Quality Counts sites



served

33% of children spoke a language other than English at home

2,099

total children served


#### The ethnicity of children served by Quality Counts is similar to Yolo County overall

	Yolo Quality Counts	Yolo County Overall
White	40%	36%
Hispanic/Latinx	39%	46%
Asian	8%	9%
Black/African American	4%	3%
Native Hawaiian or Other Pacific Islander	1%	<1%
American Indian or Alaskan Native	<1%	<1%
Other	8%	6%

## How did sites improve the quality of their program?

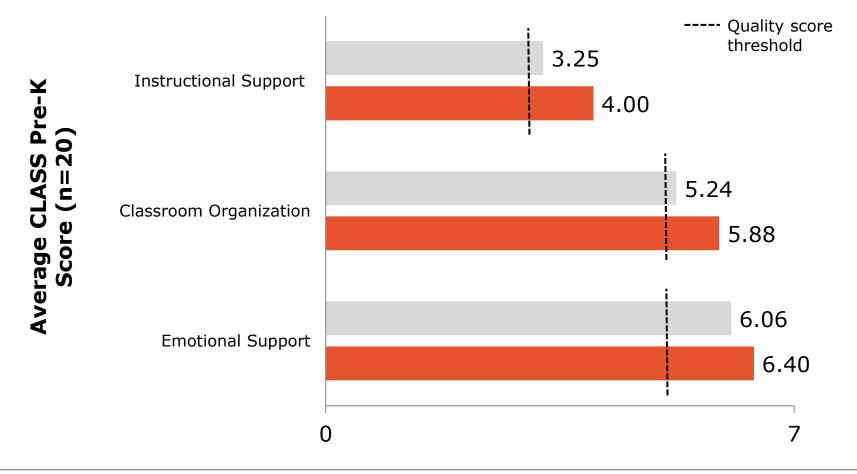
#### The average QRIS tier score was above a 4, which is considered high quality

For sites that had a Time 1 and Time 2 rating...



#### Average scores in all three CLASS domains were above the quality threshold

#### For sessions that had a Time 1 and Time 2 rating...

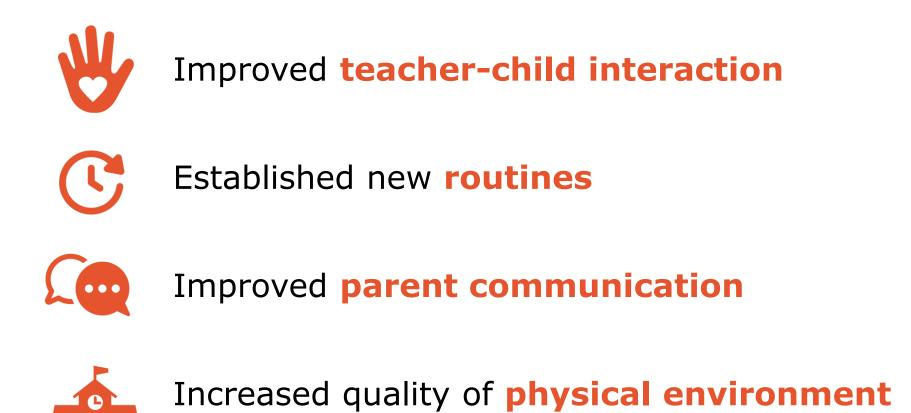


#### Average overall ECERS-R score at Time 2 met the quality threshold of 5

For sessions that had a Time 1 and Time 2 rating...



## Providers identified a number of ways they increased program quality



## Providers identified a number of ways they increased program quality

"Thanks to the training, I learned strategies for how to work with children emotionally and develop better communication with families." "The stipends have been used to purchase new learning materials for all areas of the classroom that would have otherwise been out of the budget."

"I love receiving support from our coach. She is readily available when needed. We love that feeling of support!"

97%

## Providers also reported being better able to engage parents and high-need populations

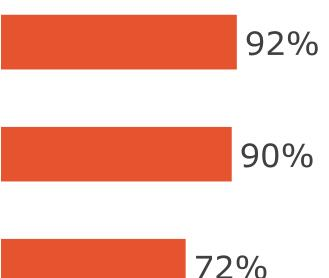
Providers who agree they are better able to...

Engage parents in their child's education

Implement strategies for children with special needs

Connect families to needed services





## How did the partnership strengthen quality improvement efforts?

## Key stakeholders reported the partnership supported quality improvement efforts

- Partners skills, experiences, and abilities complement each other
- The partnership allowed for increased accessibility to quality child care programs
- The partnership provides for a consistent approach to program improvement

## Key stakeholders reported that the partnership supported quality improvement efforts

- Partners have
  complementary skills,
  experiences, and abilities
- The partnership allowed for increased accessibility to quality child care programs
- Provides a consistent approach to program improvement

"The partnership...is critical. Without it, we could not do the work we are doing on behalf of our children and families. We definitely could not do it as extensively or with this high of quality." - Quality Counts Key Stakeholder

## What opportunities exist moving forward?

#### Program opportunities

- Continue to offer one-on-one coaching and stipends for materials and supplies
- Continue to offer provider requested trainings
- Continue to support providers to help parents understand the role they play as their child's first teacher
- Support providers to better connect families to available community resources

#### Opportunities for Quality Counts staff

Theme	Related quote
Increase partnerships	"Through the local childcare planning council, there's opportunity to leverage resources from other organizations. I would say there's also an opportunity with First 5 Yolo."
Expand reach to family, friends, and neighbor providers	"We have talked about trying to engage the entire spectrum of providers"
Involve more parents	"When parents see what's going onit encourages them to carry out some of those same kinds of activities at home."

#### Opportunities for Quality Counts staff

Theme	Related quote
Share successes with policymakers	"I'd love to see [Yolo Quality Counts] get more involved in some of the political dialoguemaybe showcasing what the impact has been in newspaper articles, online, or at events where candidates or current policy makers might be."
Track state budget	"Understanding not just the funding that's coming from the CDE and First 5 California, but also understanding the larger landscape."

# Questions& Discussion